

# WHY PEOPLE LOVE OUR Mobile Bars

#### A Perfect Fit

Find just the right size, exterior finish, and top surface. Then opt for bag-in-box or cans-and-bottle service, with or without a built-in hand sink. Customize the design to fit your unique operation.











Custom Sizing Available, Consult Factory.

#### **Designed for Transport**

Service goes where you need it — inside or out.

All bars are mobile and built to withstand the stress of regular transport. Consult factory for the best caster options for your needs.

#### **Built to Last**

We build the "toughest bar in town" featuring an all-stainless workspace and tubular base frame designed to withstand heavy use for many years.








#### ARCHITECTURAL

"AS-CB" & "AS-BBC" SERIES



Ornately carved, authentic mahogany wood with brass kick plate is an elegant choice, available in a variety of finishes.

#### EXECUTIVE

"ES-CB" & "ES-BBC" SERIES

Beautiful, simple, authentic maple wood design available in a variety of finishes.



#### LAMINATE

"CB" & "BBC" SERIES





Durable, solid .75" laminate exterior in a variety of style options.

## STAINLESS STEEL

Stainless steel construction stands up to the elements, perfect for outdoor use.



your art here your art here your art here

### GRAPHIC WRAPPED

"SCB" & "SBBC" SERIES

**Customer-provided artwork** printed on vinyl and wrapped onto durable stainless steel.

#### BAR TOP OPTIONS

SOLID SURFACE QUARTZ

MARBLE

Consult Factory for Custom Bar Top & Finish Options.



## Configure your BAR



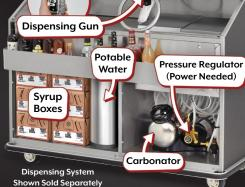
Choose from 4ft, 5ft, 6ft, and 8ft bars. Consult factory for custom sizing options.

### CANS & BOTTLES

Keep service simple with no power source or dispensing system. Use pre-chilling and ice from 60lb ice bin to keep drinks cold. Storage space includes shelf for







**BAG-IN-BOX** 

Serve hundreds of drinks per box,

refilling water tank as needed.

Drinks are chilled as they dispense,

piping through the 50lb ice bin.

Plain water is carbonated, then

mixes with syrup as it dispenses.

### BUILT-IN HAND SINKS AVAILABLE!

Portable hand washing brings sanitation to any space.

- ✓ Contactless Operation ✓ 5 Gallon Fresh Water Tank

√ 7.5 Gallon Waste Water Tank

- ✓ Warm Water **✓** Soap Dispenser
- **✓** 2.7 Gallon Water Heater

# It You Can Dream It,

Popular optional accessories are listed on the back cover. If more customization is needed, we would love to work with you and create a unique solution that suits your specific needs. Below are a few examples of user-driven custom bars, expertly designed for niche use cases.



## Back Up Service

All the storage you need, built to match your style.





Back bars and ice bins are designed to match any bar style including laminate, stainless steel, graphic wrap, mahogany, or maple wood in a variety of finishes.


#### **Optional Accessories**

SOME OPTIONS NOT AVAILABLE ON ALL MODELS

- 1 Double-Hung Speed Rail
- 2 Locking Bottle Speed Rail
- **3** Stainless Steel Bar Gutters
- 4 Protective Storage Cover
- 6 Additional Shelf
- 6 Locking Doors
- 7 Bag-in-Box Dispensing System
- Post-Mix Dispensing System
- Alternate Hand Sink Location (HS Models)
- Vertical S/S Corner Guards (Laminate Models)

#### STAINLESS STEEL & LAMINATE MODELS

- 11 Corner Bumpers
- 1 Full Perimeter Bumper
- 🔞 Larger Casters



FWE

VERSION 001

Let's talk and explore the possibilities! 1-800-222-4393